

# Description

The LKP-450 is a high accuracy, "closed-loop" Hall effect system designed to accurately and reliably measure unidirectional dc bus currents up to 450 k amperes. This "system" consists of a four-piece measuring head which installs around the bus, an electronics unit and four multiconductor cables connecting the two. This model supersedes the following LEM and "Halmar" models: LKC450.

# Application

The LKP-450 is particularly well suited to measure bus currents in electro-chemical processes includina aluminum, chlorine, copper, manganese, titanium, zinc as well as electroplating and coating processes.

# **LKP-450**

# **High Current Metering System**

# **Specifications**

#### Input

Full Scale (FS) bus current 450 kA Based on approved DynAmp Bus Analysis

#### Output

•	Voltage scaling Voltage full scale	1 mV per bus kA 450 mV
	Voltage accuracy	± 0.1% of FS **
		er bus kA
	Current full scale	45 A
	Current loop max burden	15 V
	Current accuracy	± 0.1% of FS **
	Repeatability	± 0.02% of FS
		plus core set
	Linearity (5100% of FS)	± 0.03% of FS
	Temperature sensitivity	± 0.002% of FS per °C
Mains		
	Available Input Ranges	220V: 187 to 242V RMS 240V: 204 to 264V RMS
	Frequency	50Hz.: 45 to 55 Hz. 60Hz.: 55 to 65 Hz.
	Power requirements	20 VA / bus kA typical
	Impact of mains variation on accuracy	± 0.0005% FS / VRMS
Isolation		
	Bus to output 6 kVac fo	r 1 minute with
	·	25 mm air gap
	Mains supply to output	1.5 kVac for 1 minute
	Mains supply to chassis	1.5 kVac for 1 minute
	Output to chassis	1.5 kVac for 1 minute
	Bus to head structure	6 kVac for 1 minute with
		25 mm air gap
Environmental		
	Operating temperature	-4 to 131° F
		-20 to 55° C
	Storage temperature	-40 to 158° F
		-40 to 70° C
	Storage Humidity	85%, non-condensing
	Installation Restrictions:	Ref. Tech. Bulletin 9907
Physical		
,	Measuring head enclosure	IP-649
	Measuring head weight	4400 lbs. / 2000 kg
	Electronics unit enclosure	IP-22
	Electronics unit weight	1000 lbs. / 455 kg (Max.)
	Interconnecting cable(s)	33 Ft / 10 m standard
	(Head to Meter Unit)	4 cables
**	At DynAmp reference conditions:	

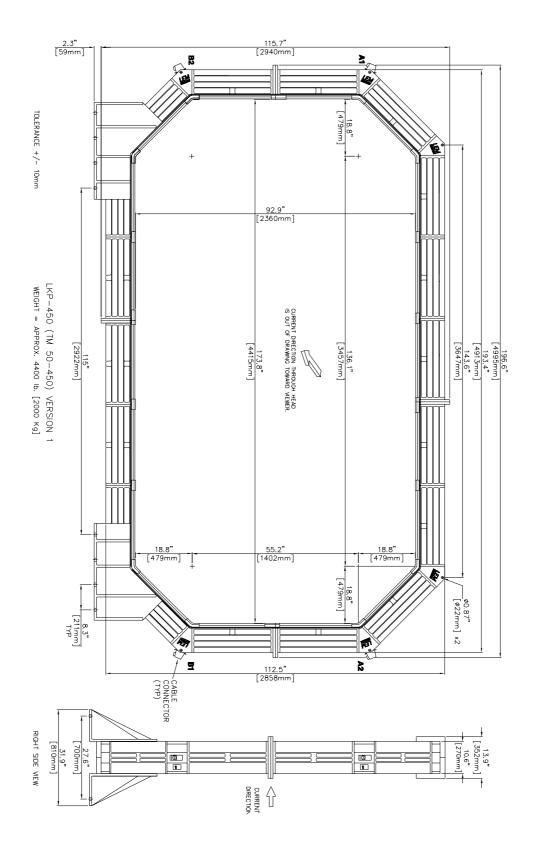
77° F ± 4° F (25° C, ± 2° C) 120/240 V RMS. ± 2%, 60 Hz + 1Hz.

\*\*

Specifications subject to change without notice



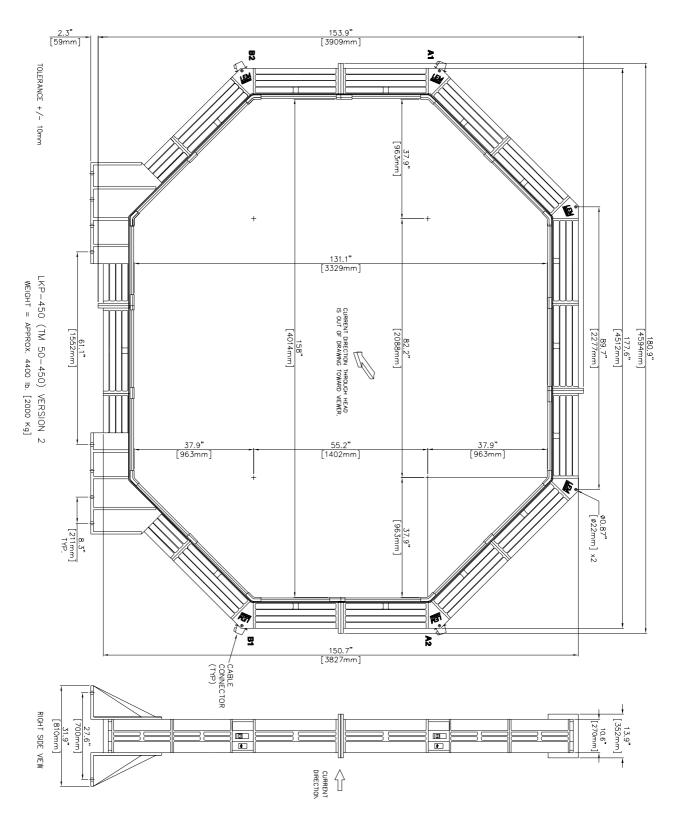
# Measuring Head Outline and Mounting Diagram and Information – Version 1





# **LKP-450**

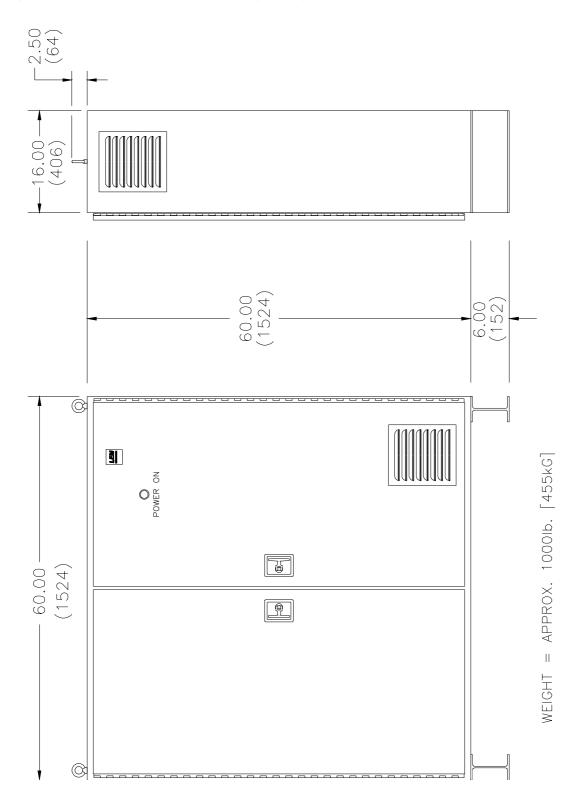
Measuring Head Outline and Mounting Diagram and Information - Version 2







# Metering Unit Outline and Mounting Diagram and Information







## **Ordering Information**

- Specify model LKP-450, (see pages 2 & 3 for versions.) Version 1 Specify Item Number: 42119 Version 2 Specify Item Number: 42538
- 2. Specify item number and description of options and or accessories.
- 3. Complete System Worksheet BEN068 and worksheets for options and accessories as required.

#### Standard System Includes

Split apart measuring head 10 meter / 33 feet head to meter connecting cables Metering Electronics Mounting Feet Operator / installation manual Calibration result data tables and graphs One internally mounted shunt Meter enclosure is to standard IP-22 4 hours operation before final test/calibration 2 year warranty DynAmp bus analysis of installation location (subject to availability of customer drawings) Weather resistant shipping crate

Options

#### Accuracy Diagnostics:

Provides an SPDT relay output if a channel amplifier or power supply voltage is out of normal range. Detects errors due to excessive or reversed magnetic fields and failures in electrical components such as amplifiers, fuses, or sensors.

#### Specify Item Number: 42751

#### Second Internal Shunt:

Standard system includes one internally mounted shunt. A second internal shunt is available to provide an additional scaled and calibrated millivolt output.

Requires completed Shunt Worksheet BEN055.

#### Contact DynAmp

#### Local Digital Display:

Mounted on the surface of the enclosure to provide local display of bus current.

Requires completed DPM Worksheet BEN056. Specify Item Number: 41031

#### Current & Voltage Output (Internal Isolator):

CE compliant Model SI2284 provides isolated voltage and 0-20mA or 4-20mA output proportional to current. Refer to SI2284 data sheet for detailed specifications.

Requires completed Isolator Worksheet BEN061. Specify Item Number: 42315

#### Compliance With CE Requirements:

A CE certified version is available including all required components, tags, certifications and documentation. CE compliance may not extend to all options and accessories. Consult factory for determination.

Specify Item Number: 42753

## Accessories

#### Remote Digital Display:

Additional digital panel meters are available for remote indication of the bus current. Requires completed DPM Worksheet BEN056.

Specify Item Number: 41031

#### Extended Burn-In:

Standard systems are operated for 4 hours before final tests and calibration. Extended burn-in periods can be ordered in 24-hour increments.

Specify item number: 99922

#### Standard Spare Part Package:

Allows swap of major assemblies as well as single components to ensure fast return to operation. *Specify Item Number:* 42773

#### Spare System Components:

Measuring Head – Version 1 Specify Item Number: 41734 Version 2 Specify Item Number: 42419 Metering Unit - Specify Item Number: 42749

#### External Shunt:

Converts system feedback current to low voltage. Refer to Shunt data sheet for detailed specifications.

Requires completed Shunt Worksheet BEN055.

#### Contact DynAmp

#### **Totalizing Shunt:**

Totalizes the output of multiple systems. A special assembly is available to properly interconnect many units. Refer to Shunt data sheet for detailed specifications. Requires completed Shunt Worksheet BEN055.

#### Contact DynAmp

#### Custom Head To Meter Unit Cable Length:

Standard systems are supplied with 10 m (33 ft.) of interconnecting cable. Cable lengths of up to 50 m (165 ft.) can be readily provided. Consult factory for lengths greater than 50 m (165 ft.). Specify additional length required in meters.

### Specify Item Number: 41450

#### Current & Voltage Output (External Isolator):

CE compliant Model SI2284 provides isolated voltage and 0-20mA or 4-20mA output proportional to current. Refer to SI2284 data sheet for detailed specifications. Requires completed Isolator Worksheet BEN061. **Specify Item Number: 42315** 

### Suggested Support Services

#### **On-Site Commissioning:**

Factory trained technicians and specialized equipment on-site during start-up. **Contact DynAmp** 

#### Annual / Biannual Calibration:

Experienced field service technicians and specially calibrated equipment are available to verify proper operation and calibrate your system to internationally traceable standards, ensuring the most reliable data for decision making and cross plant comparisons. **Contact DynAmp**